

SANY TRAILER PUMP





SANY HEAVY INDUSTRY CO., LTD.

SANY Industry Town, Changsha Economic and Technological Development Zone, Hunan Province, China Service Line: +86 4006 098 318

E-mail: crd@sany.com.cn

Distributor Info.

Due to our process of continuous innovation, materials and specifications are subject to change without notice.

© Printed in China File No.: 59010963 Date: Apr.2019

www.sanygroup.com






CHALLENGE THE HEIGHT OF SKY

sector, Sany has repeatedly surpassed even its own accomplishments to set

buildings with a height above 300 meters completed or under construction.



Shenzhen SEG Plaza

Hong Kong International Financial Center

Guangzhou TV Tower

Hong Kong International Commerce Center

Shanghai World Financial Center

Guangzhou East Tower

Shanghai Tower

Burj Dubai

ANY DISTANCE



Pumping of marine concrete surpasses 1,000m

With a total length of 41.58km, Qingdao Bay Bridge is the world's longest cross sea bridge.

The bridge is located in Kiaochow Bay sea area, where the sea water has a high saline content and is highly corrosive. Moreover, the bridge needed to be resistant to freeze-thaw cycles that will occur more than 50 times per year. Due to this, the bridge pier was poured with a dedicated high performance marine concrete with extremely high viscosity and corrosion resistance. That placed extremely rigorous requirements on the concrete

SANY HBT80C-2122 trailer pump was employed to pump the bridge concrete. Thanks to its super strong pumping capacity and steady performance, the pump achieved a new long distance marine concrete pumping record (above 1,000 m).

Horizontal pumping distance exceeds 4,000m

SANY has developed the super pump with an outlet pressure of 50 MPa. A new world record. Also, it increased the trailer mounted concrete pump's horizontal pumping distance to more than 4,000m.



A NY PLACE

-22°C cannot freeze SANY trailer mounted concrete pump's awesome power

In the winter of 2007, Moscow's temperature reached -22°C. SANY's trailer mounted concrete pump continued operating during construction of the Russian Federation Building. By virtue of its strong ability and adaptability, SANY trailer mounted concrete pump has earned a strong reputation across all of Europe.





55°C ignites SANY trailer-mounted concrete pump's passion of creating the world record in pumping height

In mid summer of 2007, the temperature in Dubai was extremely high. At the construction site of Burj Dubai, reputed to be the worlds tallest skyscraper, the temperature rose to over 50°C, Even in this extreme, the Sany HBT120C-2120D operated without fail.







ANY DURATION

12h Continuous Pumping: SANY Trailer-mounted Concrete Pump Lives up to Its Mission

During the Wushan River Bridge Steel Pipe Concrete Pumping project, Sany trailer mounted concrete pumps set three world records. Steel pipe concrete pumping: length of 560m, continuous volume of 600m3 and continuous pumping time of 12 hours.

Continuous Pouring of 60,000m³ concrete completed in 60h

During the concrete pouring of Shanghai Tower, reputed as China's tallest skyscraper (height:632m), the entire foundation pouring project employed 18 pieces of SANY equipment (including four trailermounted concrete pumps). The continuous pouring of 60,000 m³ concrete was completed within 60



SANY Trailer-mounted Concrete Pump's Construction in Wushan Yangtze River Bridge Project



SANY Trailer-mounted Concrete Pump's Construction at Shanghai Tower.





Easily handle pumping of difficult concrete like B90, C150, and 3-gradation concrete

The Moscow Federation Building is reputed to be the worlds tallest steel and concrete building. During the project construction process, SANY trailer mounted concrete pumps successfully pumped B90 (equivalent to C110) concrete vertically to a height of 120m.

In projects like Three Gorges Hydropower Station and Guangxi Dahua Hydropower station etc. aggregate of large diameter presented many challenges. The SANY 120A concrete delivery pump can pump aggregate with diameter of up to 80mm. This solved the challenge of pumping three gradation concrete.

In Japan Tokyo Yomiuri Shimbun Building Project, the concrete pumping height was up to 200m. Some of the concrete strength even hit C150. SANY HBT80C-1818D trailer mounted concrete pump lived up to its mission.







Silt, slag, waste materials and mortar etc can be pumped

SANY's product lines include special purpose pumps such as filling pumps, tubular pile pumps, and mortar pumps. They can pump different special media, including slag, silt, sewage, mortar, industry waste, etc.





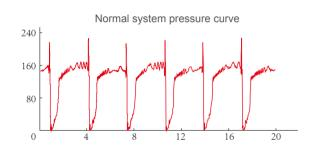
5 KEY PUMP TECHNOLOGY

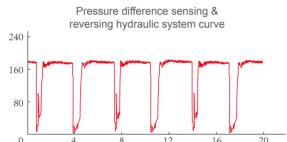


ADVANCED HYDRAULIC SYSTEM

Differential pressure controlled, bi-directional hydraulic system.

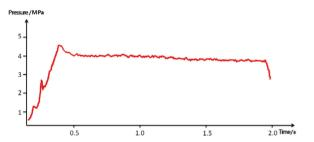
Sany trailer mounted concrete pump hydraulic system pump controls use differential pressure sensing technology and bi-directional pumps. The bi-directional pumps feature smooth direction change abilities. The open loop charge system continually circulates the hydraulic oil for filtration and cooling. The constant supply of filtered, cooled hydraulic oil prolongs equipment life and lowers maintenance costs.





High flow, high efficiency valve system

Our system adopts a high pressure, high flow electro-hydraulic main control valve and an integrated valve with optimized tubing design and layout. The system features a short reversing design, low pressure loss, low temperature and high reliability.



Automatically retracted pistons

With the press of a button, the two pistons return to the water tank. This reduces daily maintenance time and extends the life of the pistons.

INTELLIGENT CONTROL SYSTEM

Fault self-diagnosis technology

The intelligent control system monitors the machine for over 50 faults in real time. Faults are displayed on the monitor. Review of the faults can reduce troubleshooting time by 70%.

Dedicated motion controller

Entirely different from conventional motion controllers, the Sany controller integrates the pumping algorithm with an onboard database. The result is faster operation and superior performance.

Emergency Override Available

In case of a fault during operation, an emergency override mode is available for cleanout and shutdown.





EFFICIENT PUMPING SYSTEM

High-efficiency pump technology

The hydraulic system pump controls use differential pressure sensing technology and bi-directional pumps. The bi-directional pumps feature smooth direction change abilities. This allows efficient pumping action and precise swing cylinder control.

High power mixing motor

High displacement mixing motor keeps the mixture properly conditioned.

Large bore reversing cylinder

The large bore reversing cylinder allows powerful reversing to prevent pipe blockage.



New-type hopper

The hopper's inner cavity has been optimized to improve aggregate mixing and to high density, complex concrete.









ADVANCED ENERGY-SAVING TECHNOLOGY

New generation energy saving technology automatically adjusts engine power output to match the load results in fuel savings of up to 25%.

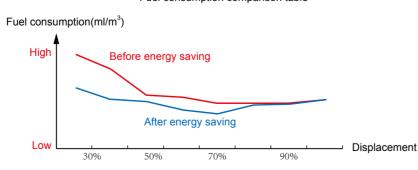






Won the Level-I Prize of Hunan Provincial Award for Progress in Science and Technology (the top prize in construction machinery sector) and the gold prize of Chinese Patent Award.

Fuel consumption comparison table



WEAR-RESISTING TECHNOLOGY

G5 improved wearing part Adopt Sino-Germany high-tech materials and advanced technology to greatly improve the product performance



Discharge port

Inner bushing adopts a special steel, whose abrasive resistance is 15 times that of ordinary steel, with service life hitting 60,000 to 80,000 m³.



Wear plate and cutting ring

Using a special process with a bonding strength greater than 100MPa, the wear plate's service life is up uo 50,000 to 60,000m³. The cutting ring's service life is up to 20,000 to 30,000m³.



Concrete piston

Using German rubber piston technology with excellent abrasion performance and resistance to heavy stress and high temperatures. It has a long service life allowing the piston to pump 25,000 to 30,000 cubic meters concrete without replacement.



Delivery cylinder

The inner layer is plated with chrome with thickness of above 3mm, and so its hardness exceeds HV900, with service life hitting 100,000 to 140,000 m³.



SANY TRAILER PUN

TECHNICAL SPECIFICATIONS

Electric

Model	HBT6006A-5	HBT6013C-5
Place of Production	China	China
Max.delivery pressure(theoretical) Low pressure/High pressure(Mpa)	7	8 /13
Max.concrete output(theoretical) Low pressure/High pressure(m³/h)	70	65 / 40
Motor rated power (kw)	75	90
Rated Rotary Speed (rpm)	1480	1480
Delivery cylinder Bore (mm) *Strok(mm)	Ф200×1400	Ф200 × 1400
Hopper capacity (m³)* Feeding heigh(mm)	0.6× 1415	0.7 × 1320
Dimension (L*W*H) (mm)	6590×2100×2200	6185 × 2100 × 2200
Gross weight (kg)	5880	5790
Max. aggregate size: Φ150 mm delivery pipe (mm)	50	50
Max. aggregate size: Φ125 mm delivery pipe (mm)	40	40
Туре	Gate Valve	S-Valve
Slump of concrete (mm)	100 ~ 230	100 ~ 230

Diesel

Model	HBT4008C-5I	HBT4010C-5I	HBT5010C-5I	HBT6013C-5I	HBT5008C-5S
Place of Production	India	India	India	India	China
Max.delivery pressure(theoretical) Low pressure/High pressure(Mpa)	8	6/10	6 / 10	8 / 13	8
Max.concrete output(theoretical) Low pressure/High pressure(m³/h)	41	42/28	59 / 39	65 / 41	50
Engine rated power(kw)	49	49	73.6	81	55
Rated Rotary Speed (rpm)	2100	2100	2100	2100	2200
Delivery cylinder Bore (mm) *Strok(mm)	Ф180 × 1400	Ф180 × 1400	Ф180 × 1400	Ф200 × 1400	Ф180 × 1400
Hopper capacity (m³)* Feeding heigh(mm)	0.6 × 1240	0.6 × 1240	0.6 × 1240	0.7 × 1320	0.6 × 1240
Dimension (L*W*H) (mm)	5600 × 2050× 2050	5600 × 2050× 2050	5600 × 2050 × 2050	6330 × 2280 × 2470	5670 × 2045× 2370
Gross weight (kg)	4300	4600	4800	5600	3950
Max. aggregate size: Φ150 mm delivery pipe (mm)	50	50	50	50	50
Max. aggregate size: Φ125 mm delivery pipe (mm)	40	40	40	40	40
Туре	S-Valve	S-Valve	S-Valve	S-Valve	S-Valve
Slump of concrete (mm)	100 ~ 230	100 ~ 230	100 ~ 230	100 ~ 230	100 ~ 230

Model	HBT6016C-5S(T3)	HBT6013C-5S	HBT8018C-5S(T3)	HBT12020C-5M	HBT12020C-5M(CE)
Place of Production	China	China	China	China	China
Max.delivery pressure(theoretical) Low pressure/High pressure(Mpa)	10 / 16	8 / 13	10 / 18	11 / 21	11 / 21
Max.concrete output(theoretical) Low pressure/High pressure(m³/h)	70 / 45	65 / 40	85 / 50	120 / 75	120 / 75
Engine rated power(kw)	180	114	180	297	297
Rated Rotary Speed (rpm)	2200	2050	2200	1900	1900
Delivery cylinder Bore (mm) *Strok(mm)	Ф200 × 1800	Ф200 × 1400	Ф200 × 1800	Ф200 × 2100	Ф200 × 2100
Hopper capacity (m³)* Feeding heigh(mm)	0.7 × 1420	0.7 × 1420	0.7 × 1420	0.7 × 1420	0.7 × 1420
Dimension (L*W*H) (mm)	6830 × 2125 × 2685	6730 × 2100 × 2600	7330 × 2125 × 2685	7380 × 2125 × 2950	7380 × 2125 × 2950
Gross weight (kg)	6800	6000	7300	9310	9310
Max. aggregate size: Φ150 mm delivery pipe (mm)	50	50	50	50	50
Max. aggregate size: Φ125 mm delivery pipe (mm)	40	40	40	40	40
Туре	S-Valve	S-Valve	S-Valve	S-Valve	S-Valve
Slump of concrete (mm)	100 ~ 230	100 ~ 230	100 ~ 230	100 ~ 230	100 ~ 230

